

Tamil Nadu Pollution Control Board

தமிழ்நாடு மாசு கட்டுப்பாடு வாரியம்

OWEMS

Guidance Document for Receiver

The Receiver Guide To TNPCB:

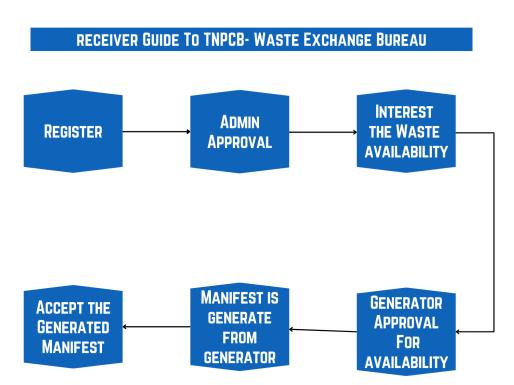
Welcome to Tamil Nadu Pollution Control Board (TNPCB):

The objective of TNPCB is to enhance the visibility and connection between both waste generators and receivers. Currently, waste generators and receivers exist, but there is a lack of awareness about where to buy or sell waste. While transactions are happening, they are not well visible or accessible.

TNPCB aims to bridge this gap, increasing visibility for both generators and receivers. This will ensure a more transparent and accessible marketplace for waste handling and recycling. Additionally, it will help the general public understand that waste is being managed and recycled safely and responsibly, contributing to a cleaner and more sustainable environment.

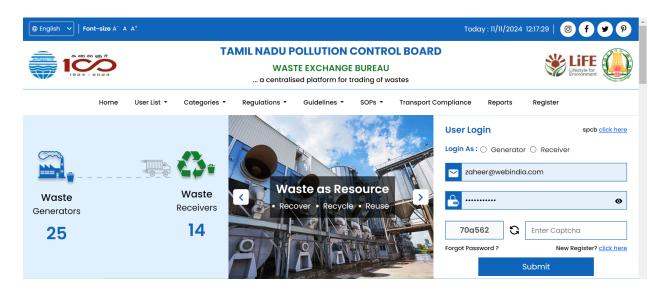
Discover valuable resources and information about pollution control, regulations, and compliance at https://tnpcb.gov.in/owems

Receiver Flow:



1. Home Page:

Link To Home Page: https://tnpcb.webindia.com/

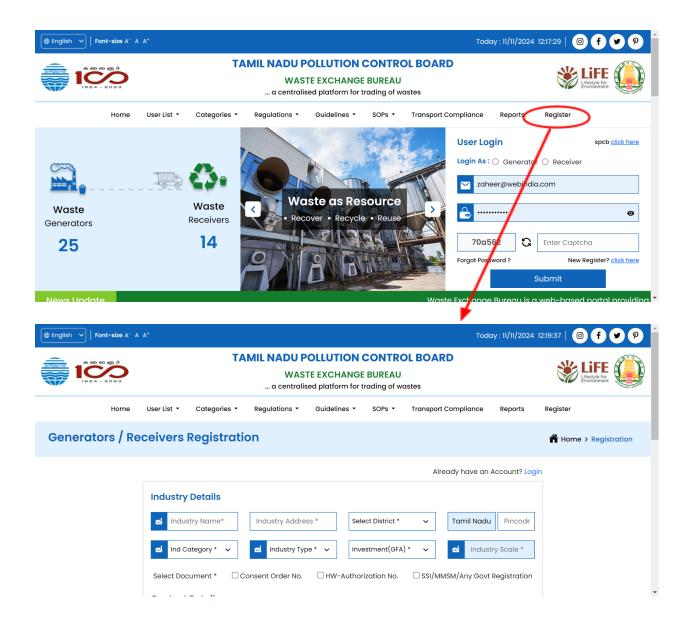


2. Generator / receiver Register:

As a generator or receiver starting your journey with the Tamil Nadu Pollution Control Board (TNPCB), just follow these steps:

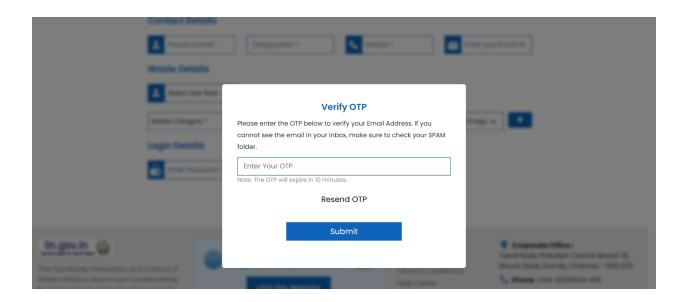
- 1. **Get Started by Signing Up**: Create your account on our platform. Fill in your details to access the resources and services tailored to your needs.
- 2. **For Generators**: Register your industry and provide information about the types and quantities of waste generated. Access guidelines and compliance information to manage your waste responsibly.
- 3. **For receivers**: Sign up to connect with waste generators and explore opportunities to purchase and recycle industrial waste. Access resources on best practices and regulatory compliance.
- 4. **Unique Email and Mobile Requirement**: Whether you are a generator or receiver, your email address and mobile number must be unique to ensure proper identification and communication.

Begin your personalized journey towards environmental stewardship and sustainable practices today!




2.1.OTP:

After registration you will get otp through mail and enter in the otp field:

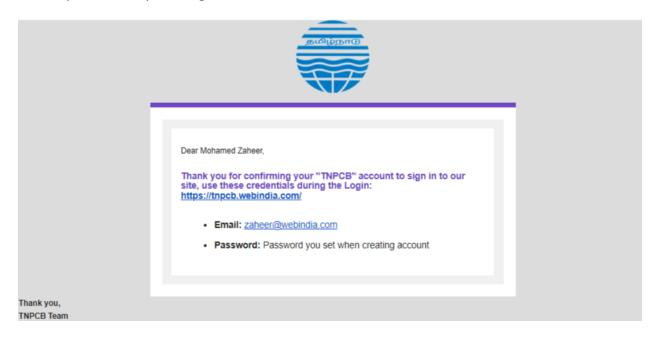


2.2. OTP mail:



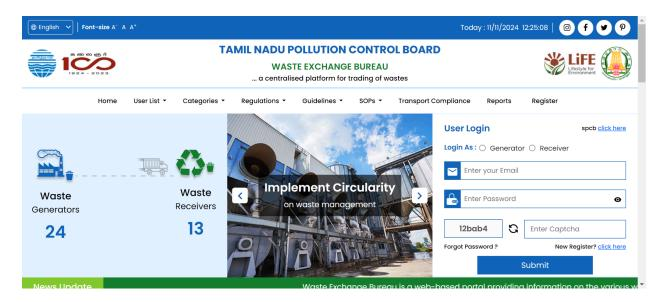
3. Success Mail:

After otp is verified you will get success mail



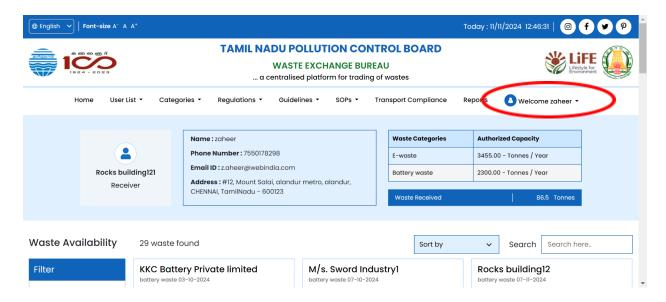
4. Login:

Enter your username and password to log in and access exclusive features to begin your TNPCB experience.



5. receiver Home page:

On the homepage, you can view common details such as your industry name, whether you are a generator or receiver, the types of waste you have registered, and your personal details like name, mobile number, and email.



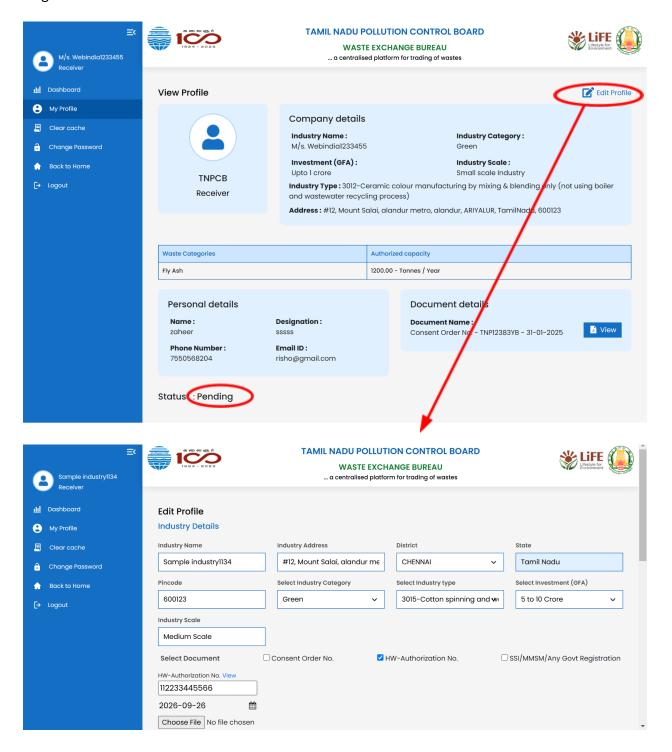
6. Receiver Dashboard:

- welcome->dashboard
- In the dashboard you will see that the dashboard is not yet verified by the admin.
- Additional options will be added to the sidebar after the admin verifies your account.

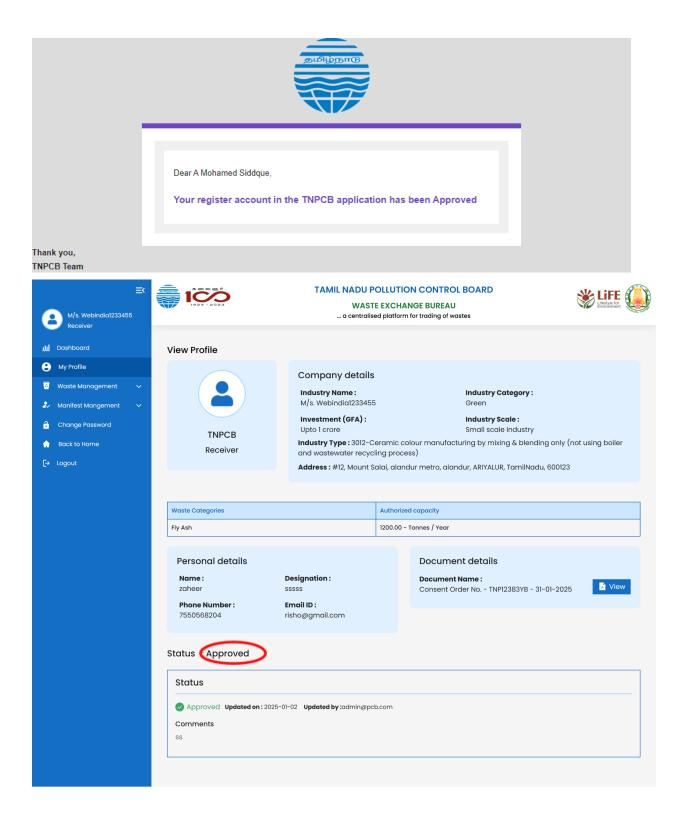


6.1. My Profile

In the sidebar, there's an option called "My Profile." You can edit your profile and view its status until the admin verifies it. Once the admin has verified your profile, you will no longer be able to make edits.

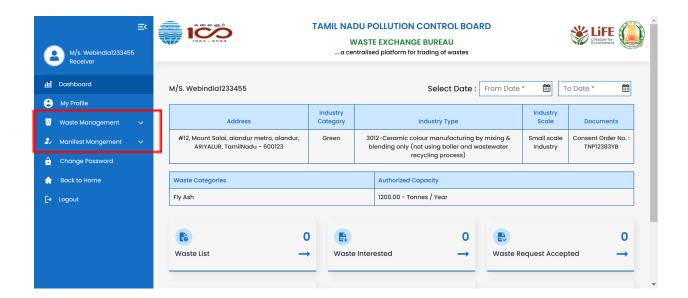


6.2. After Admin Verified your account you will get a success mail that your account has been verified and status in "My Profile" also updated.



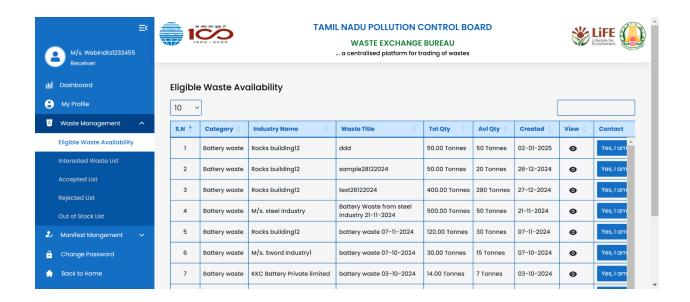
7. receiver Verified Dashboard:

- In this dashboard, after the admin verifies your account, receivers will be able to buy waste based on their **category**.
- Additional options are added after the admin verifies your account.

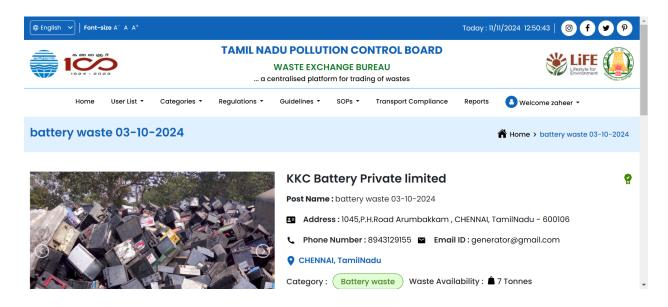


8. Buy Waste Availability:

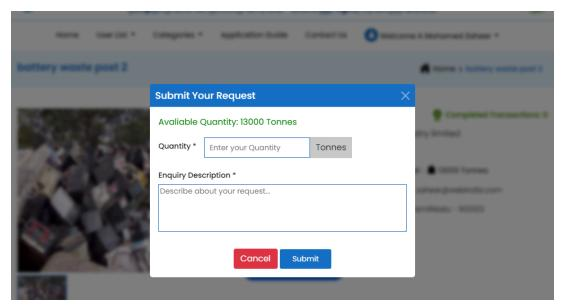
- For buying the waste availability receiver should go to waste Management->Eligible
 waste list as well as receiver can see in the home page also.
- By clicking "Yes,I am Interested" receivers can buy the products.



8.1. On the homepage, all categories of posts are displayed. receivers can buy waste based on their category. If a receiver clicks on a post from a different category, a message will show stating they are not assigned for this category.



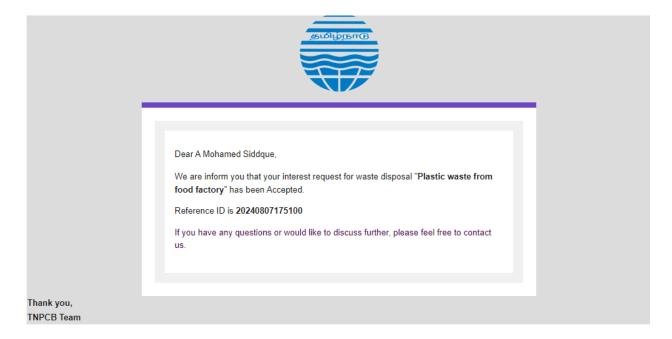
8.2. Receivers can purchase waste by clicking "Yes, I am interested" in both the dashboard and the homepage. After clicking "Yes, I am interested," a popup will appear where you need to enter the required quantity and a description.



After submitting the details, the generator will receive the mail that you are interested.

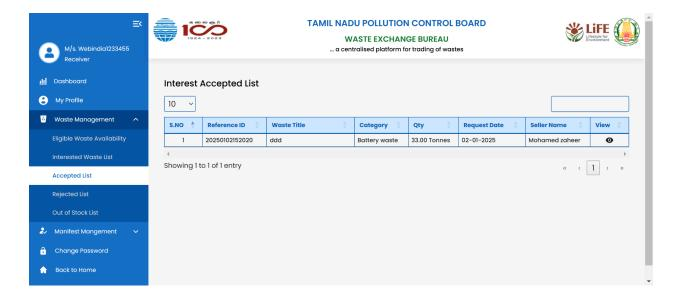
9. After Interest Accepted:

After interest is accepted from the generator the receiver will get the mail.




9.1. Interest Accepted

After the interest is accepted, the receiver can see the status in the dashboard under Waste Management-> Interested List. Once the generator generates the manifest, the accepted list moves to Manifest Management.



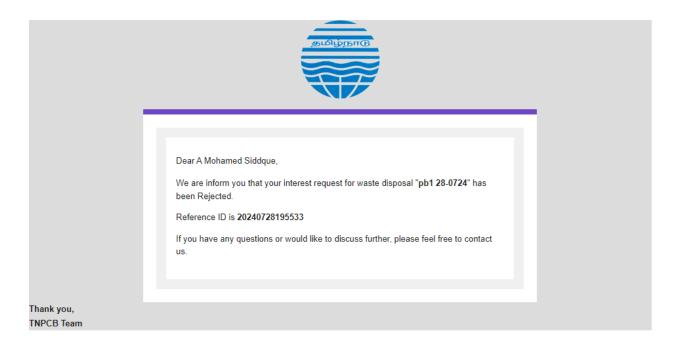
9.2.Out Of Stock

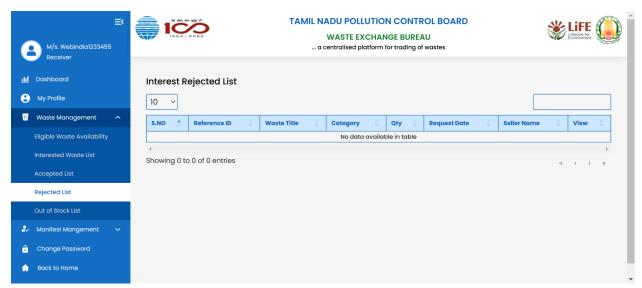
If the requested quantity is depleted, the receiver will receive an email notification titled "Out of Stock." The request will be moved to **Waste Management-> Out of Stock**.



9.3. Interest Rejected:

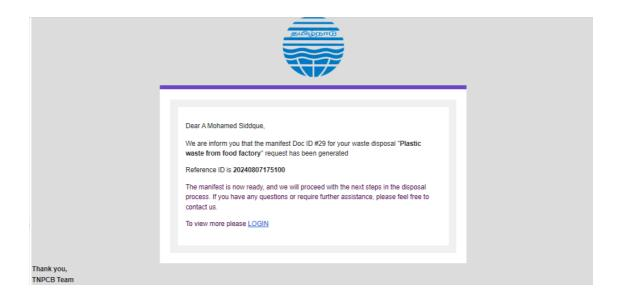
If the request is rejected by the generator, the receiver will receive an email notification, and the request will be moved to **Waste Management-> Rejected List**.





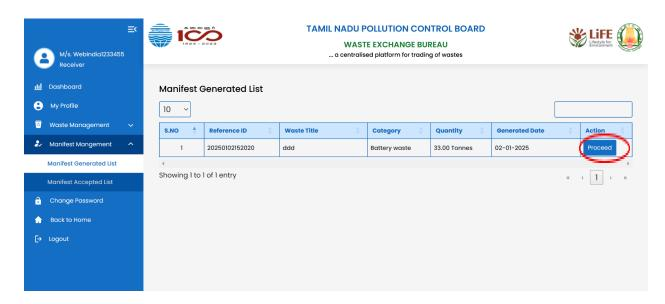
10. Manifest Generate:

After the generator generates the manifest, the accepted list moves to Manifest Management -> Manifest Generator List. The receiver will receive an email notification that the manifest has been generated.



10.1. Manifest Generate:

After moving to Manifest Management, the receiver needs to accept or reject the manifest for further processing by clicking **proceed.**



Rocks building 121 Receiver	1024 - 2023	TAMIL NADU POLLUTION CONTROL BOAR WASTE EXCHANGE BUREAU a centralised platform for trading of wastes					U	•	LIFE Westyle for Environment	
ılıl Dashboard S My Profile Waste Management ✓	Manifest Detail View Manifest Document No Document No - #49 Status & Date							Reference ID - 20241003143749		
🏖 Manifest Mangement 🗸	Interest Status		Interest Requested					Date	03-10-2024	
Manifest Generated List	Interest Status		Interest Request Accepted					Date	03-10-2024	
Manifest Accepted List	Manifest Status		Manifest Generated					Date	03-10-2024	
Change Password	Sender's Details Ro						Details			
♠ Back to Home	Sender's Industry KKC Ba		attery Private limited		Receiver's		dustry	Rocks building121		
[→ Logout	Sender's name Kuma		nar		Receiver's		ıme	zaheer		
	Phone No. 894		8943129155			Phone No.		7550178298		
	Email ID	generato			Email ID		z.aheer@webindia.com			
	Mailing Address	1045,P.H.I CHENNAI, Tamil Na			Mailing Address		#12, Mount Salai, alandur metro, alandur, CHENNAI, Tamil Nadu-600123			
	Consent Order No.	1 2 3 @123 gdgdgd jgdsfjg HW			HW-Authoriz	HW-Authorization No.		112233445566		
	Location Details									
	Location From					Madurai				
	Location To		Salem			Salem				
	Transporter Details									
	Transporter's name		web							
	Phone No.		9940	03	82296					
	Email ID		spbala@webindia.com							
	Transporter Register No	12132434 Tanker								
	Vehicle Type									
	Vehicle Register No	2321								
	Mailing Address		#33, Azeez Nagar 1st street,,							
	Waste Details Waste title: battery waste 03-10-2024 Total no of quantity: 2.00 Tonnes Category: Battery waste Physical Form: Sludge waste description i am having battery waste. Signature (Generator): Accept									

After the receiver accepts or rejects the manifest, the generator will receive an email notification confirming that the manifest has been accepted or rejected.

11. Change Password:

By using change password option the generator can change the password

